

BRINLY ATTACHMENTS

For use with

GARDEN TRACTORS

Equipped with Sleeve Hitch

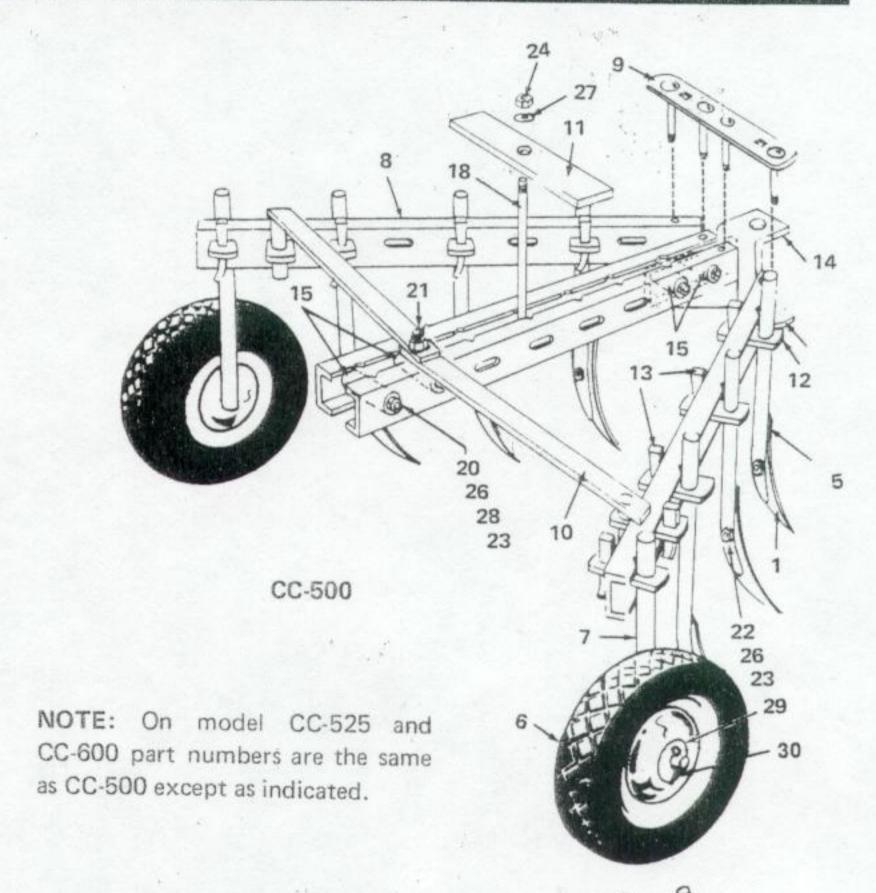
PARTS LIST EFFECTIVE JAN. 1, 1980

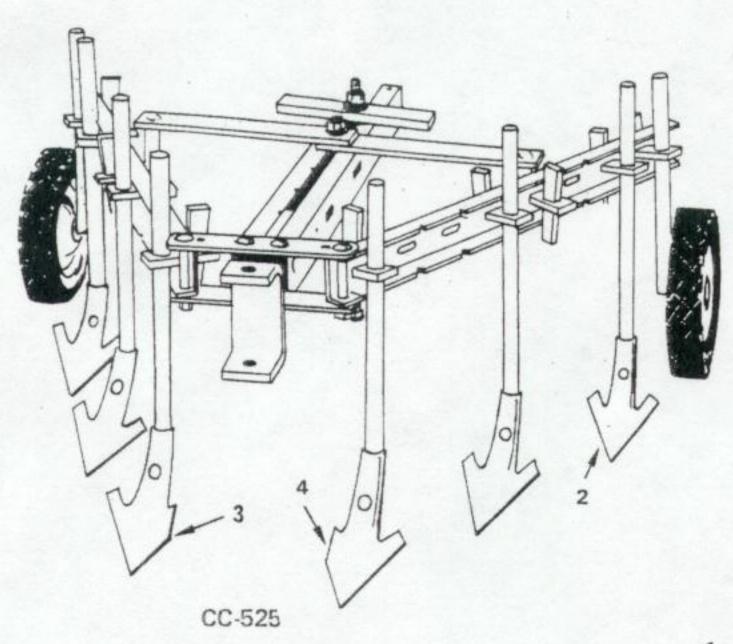
Send all orders to your AUTHORIZED BRINLY DISTRIBUTOR, or to:

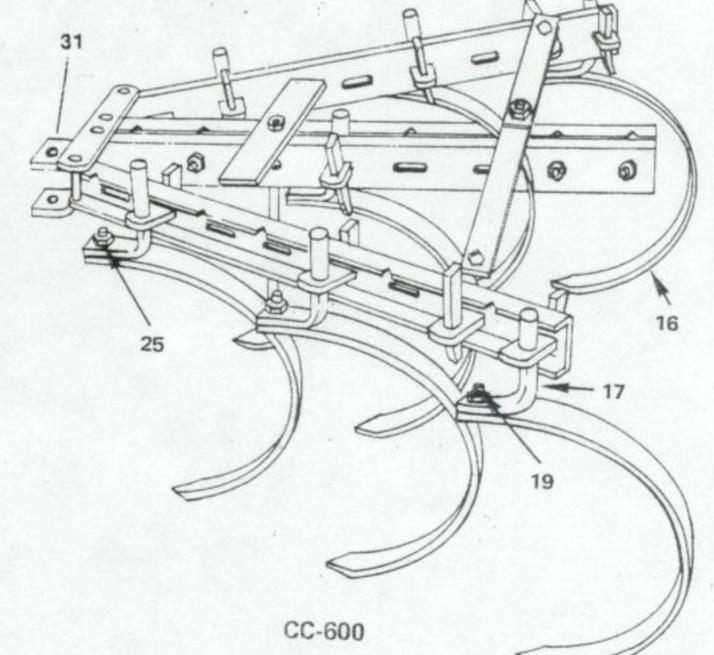
BRINLY-HARDY COMPANY, P. O. Box 1116, Louisville, Ky. 40201

CC-500-525-600 SERIES CULTIVATORS (Wedge Lock Type)

	,	11-1
ITEM NO.	PART NO.	DESCRIPTION
1 2 3 4 5 6 7 8 9 10 11 2 3 14 15 16 17 18 19 20 21 22 23 24 25 26 27 28 29 30 31	B-107 B-325 B-326 B-327 C-121 C-123 C-124 C-165 C-166 C-167 C-168 C-169P C-170P C-171 C-175 C-249 C-250 10M16176 1M1620 10M1248P 10M1656P 15M1220P 30M1200P 30M1600P 40M1600P 40M1600P 45M1313P 45M1717P 50M0416P C-262	Shovel, reversible 1½ x 8 Sweep, reg. 6" Sweep, half R. H. 6" Sweep, half L. H. 6" Standard, shovel ¾ rnd Wheel, rubber tired gauge Wheel strut axle assy. Rail, side and center Strap, tie Bar, frame adjusting Strap, weight holding Keeper, standard Wedge, locking Hitch assy. Spacer Shank, spring Shank Holder, spring Bolt, carr. ½ x 11 Bolt, hex ½ x 1¼ Bolt, carr. ¾ x 3 Bolt, carr. ½ x 3½ Bolt, plow #3 hd. ¾ x 1¼ Nut, hex ¾ Nut, hex ½ Nut, hex ½ Nut, hex lock ½ x 13 Washer, lock ¾ Washer, lock ½ Washer, plain ¾ I.D. Washer, plain ½ I.D. Pin, cotter ½ x 1 Hitch assy. (spec.)



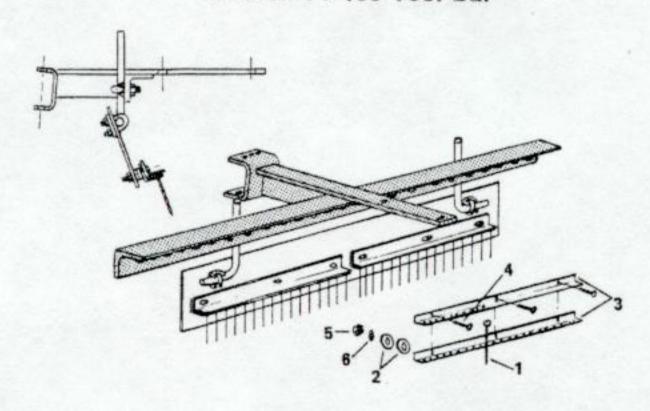




ACCESSORIES

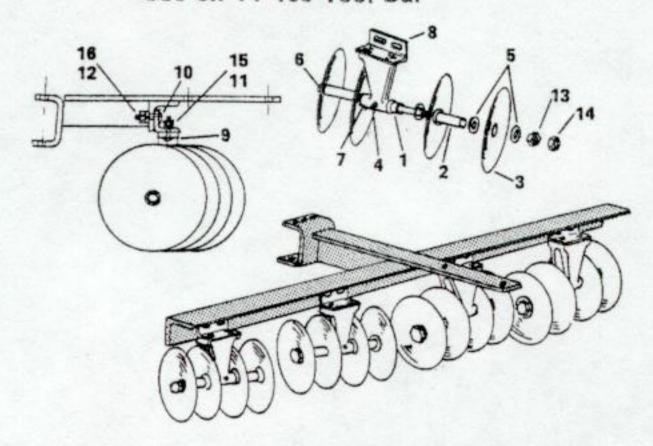
FOR TT-100 TOOL BAR AND CC-500 CULTIVATOR

TT-101 SCRATCHER RAKE KIT Use on TT-100 Tool Bar

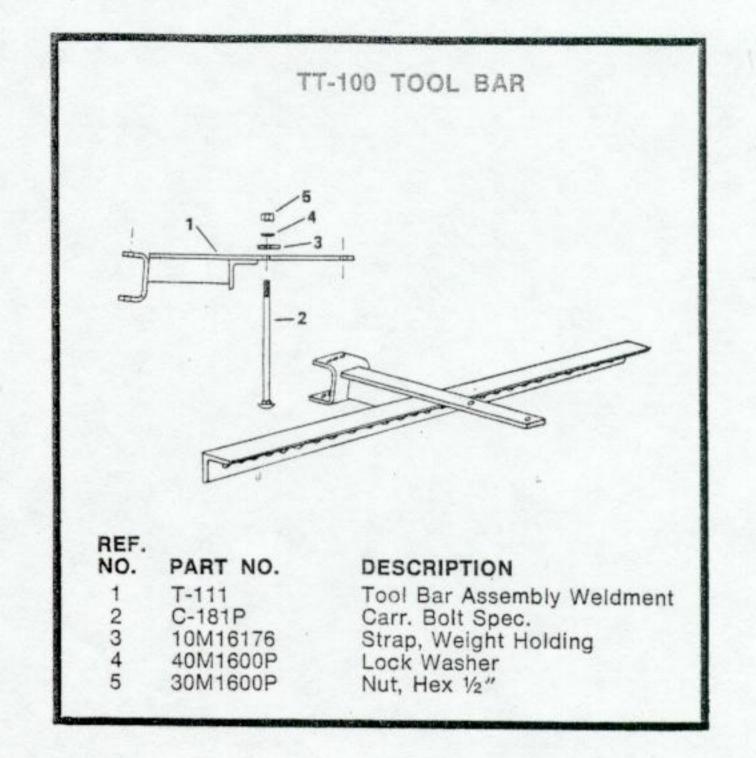


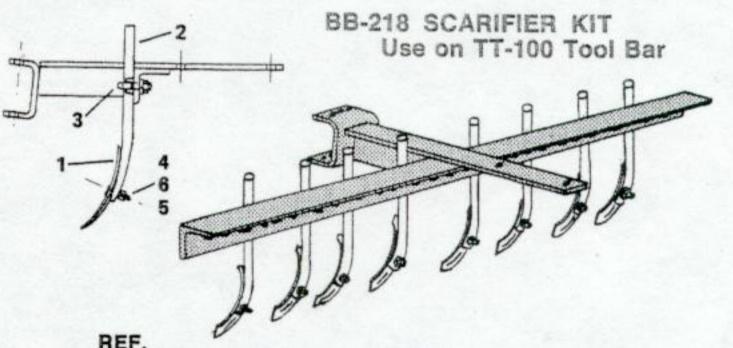
REF. NO.	PART NO.	DESCRIPTION
1	T-118	Rake Tooth
2	T-119	Rubber Washer
3	T-132	Tooth Holder
4	10M1232P	Carr. Bolt
5	30M1200P	Hex Nut
6	40M1200P	Lock Washer

TT-102 DISK GANG KIT Use on TT-100 Tool Bar



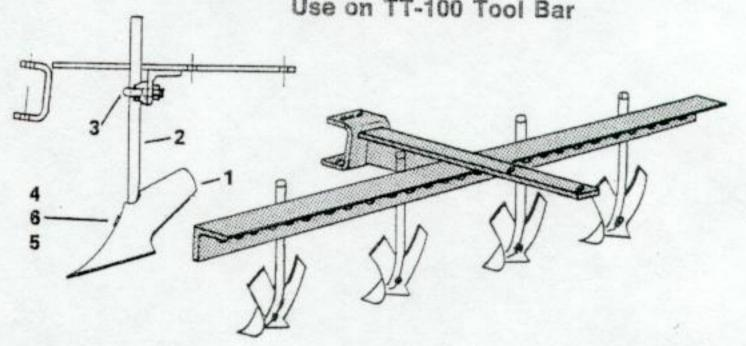
REF. NO.	PART NO.	DESCRIPTION
1	D-121	Bearing
2	D-122P	Spacer Tube
3	D-126	Disk Blade
2 3 4 5 6	D-128P	Grease Fitting
5	D-143P	Spacer Washer
	D-144P	Gang Bolt
7	D-181	Bearing Hanger
8	T-138	Adapter Bracket
9	10M1224P	Carriage Bolt
10	10M2024P	Carriage Bolt
11	30M1200P	Hex Nut
12	30M2000P	Hex Nut
13	30M2400P	Hex Nut
14	31M2400P	Hex Jam Nut
15	40M1200P	Lock Washer
16	40M2000P	Lock Washer



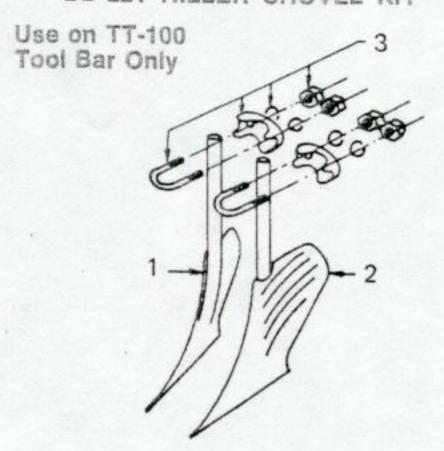


NO.	PART NO.	DESCRIPTION
1	B-107	Reversible Shovel
2	C-121	Standard
3	C-164	U-bolt Assembly
4	15M1220	Plow bolt 3/8 x 11/4"
5	30M1200P	Hex nut 3/8"
6	40M1200P	Lock Washer 3/8"

BB-220 FURROW OPENER KIT Use on TT-100 Tool Bar



REF.	PART NO.	DESCRIPTION
. 1	B-152	8" Furrow Opener
2	C-121	Standard
3	C-164P	U-bolt Assembly
4	15M1220P	Plow bolt 3/8 x 11/4"
5	30M1200P	Hex nut 3/8"
6	40M1200P	Lock Washer %"

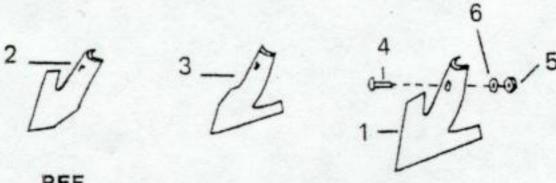


REF.	PART NO.	DESCRIPTION
1	B-331	R.H. Shovel Assembly
2	B-332	L.H. Shovel Assembly
3	C-164P	U-bolt Assembly

BB-231 HILLER SHOVEL PACKAGE Use on CC-500 Cultivator Only

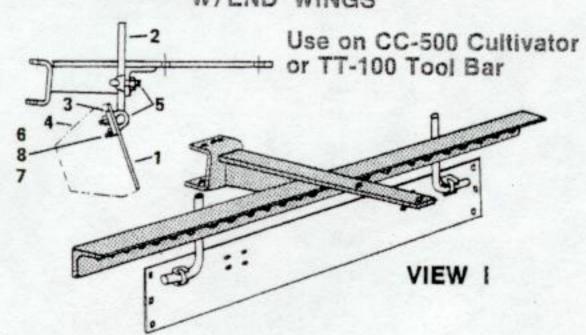
REF.	PART NO.	DESCRIPTION
1	B-331	R.H. Shovel Assembly
2	B-332	L.H. Shovel Assembly

BB-230 SWEEPS PACKAGE Use on CC-500 Cultivator or TT-100 Tool Bar (Equipped W/BB-218)

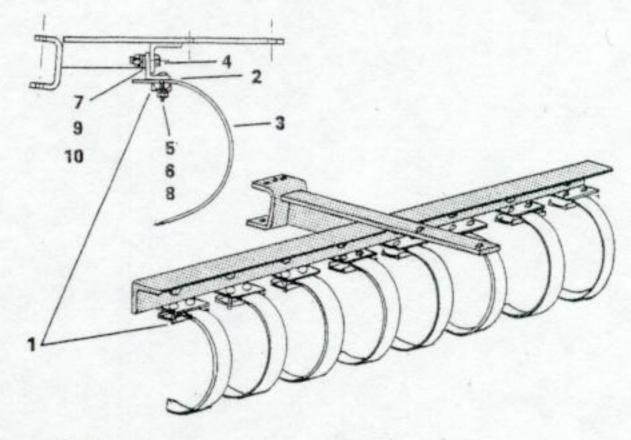


REF. NO.	PART NO.	DESCRIPTION
1	B-325	6" Regular Sweep
2	B-326	R.H. Clipped Sweep
3	B-327	L.H. Clipped Sweep
4	15M1220P	Plow bolt 3/8 x 11/4"
5	30M1200P	Hex nut 3/8"
6	40M1200P	Lock Washer 3/8"

BB-223 ADJUSTABLE LEVELING BLADE W/END WINGS

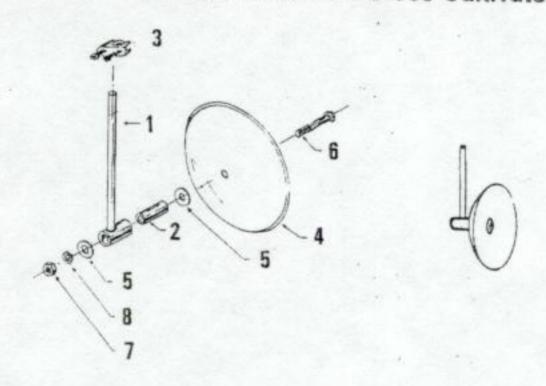


REF.	PART NO.	DESCRIPTION
1	B-328	Blade
2	B-329	Standard
3	B-330	Plate
4	B-333	End Wing
5	C-164P	U-bolt Assembly
6	10M1216P	Carr. bolt 3/8"
7	30M1200P	Hex nut 3/8"
8	40M1200P	Lock Washer 3/8"



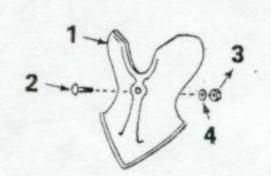
REF. NO.	PART NO.	DESCRIPTION
1	B-442	Tooth Clip
2	B-443	Bracket Angle
3	C-249	Spring Tooth
4 5	1M2024P	Hex bolt 5/8 x 11/2"
5	11M1232P	Carr. bolt 3/8 x 2"
6	30M1200P	Hex nut 3/4"
7	30M2000P	Hex nut 5/8"
8	40M1200P	Lock Washer 3/8"
9	40M2000P	Lock Washer 5/8"
10	45M2121P	Flat Washer 5/8"

BB-342 DISK HILLER PKG. Use on TT-100 Tool Bar or CC-500 Cultivator



REF.	PART NO.	DESCRIPTION
1 2 3	B-520 B-523 C-164P	Standard Assembly Bearing Clamp Assembly
5	D-126 D-143P	Disk Blade 11" Washer
6 7 8	1M2456P 30M2400P 40M2400P	Hex bolt ¾ x 3½" Hex nut ¾" Lock Washer ¾"

B-316 FURROW OPENER-LESS STANDARD Use on CC-500 Cultivator



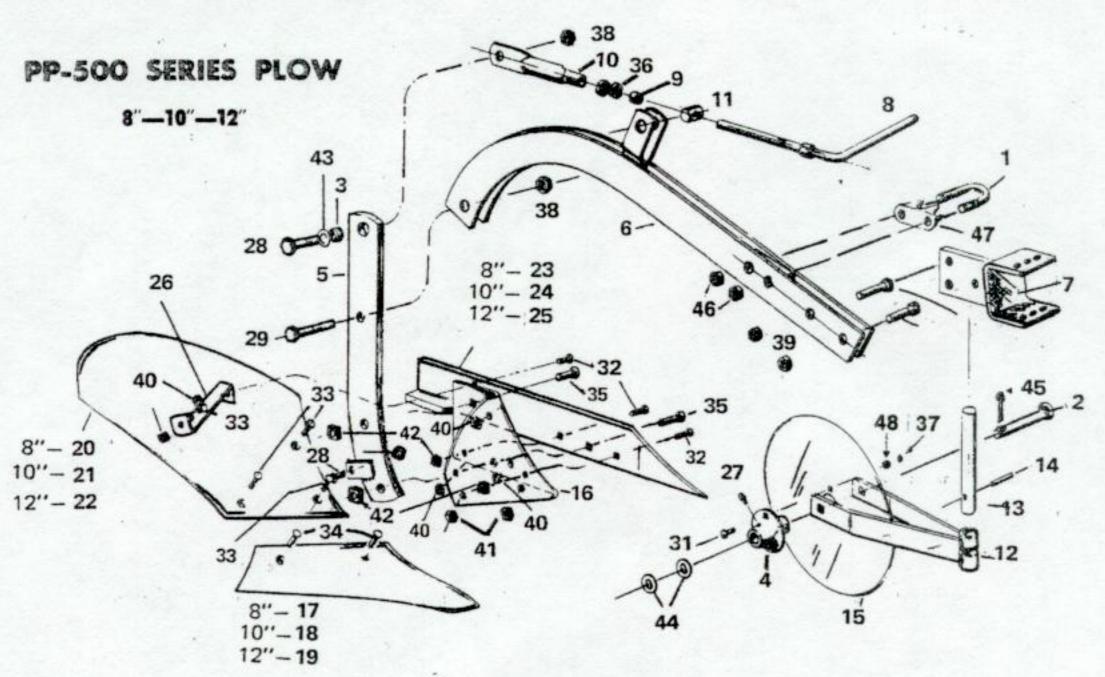
PART NO.	DESCRIPTION
B-152	8" Furrow Opener
15M1220P	Plow bolt 3/8 x 11/4"
30M1200P	Hex nut 3/8"
40M1200P	Lock Washer 3/8"
	B-152 15M1220P 30M1200P

SS-500 DRAG SPIKE HARROW

-			
ITEM NO.	PART NO.	DESCRIPTION	15 18 12
1	C-168	Weight Strap	1 11 17
2	C-169P	Keeper	6 84 5 14
3	C-170P	Wedge	12
	10M16176	Bolt, Carr. (spec.) 1/2 x 11	17
5	D-173	Adaptor Coupler	14
4 5 6	F-114	Tie Strap	
7	S-125	Side Rail	
8	S-126	Pull Bar	
9	S-127	Spike	
8 9 10	S-128	Draw Bar Extension	6 10
11	1M2028P	Bolt, hex 5/8 x 13/4	7 7 2 9 3 9 7 9 11
12	10M1248P	Bolt, carriage 3/8 x 3	13 19
13	10M1264P	Bolt, carriage 3/8 x 4	9 17 16 19 16
14	30M1200P	Nut, hex 3/8	14
15	30M1600P	Nut, hex 1/2	
15 16 17	30M2000P	Nut, hex 5/8	
17	40M1200P	Washer, lock 3/8	
18	40M1600P	Washer, lock 1/2	
19	40M2000P	Washer, lock 5/8	

PP-500 SERIES PLOWS Moldboard Plow Beams, Standard & Coulter Parts

NO.	PART NO.	DESCRIPTION				
1	P-386P	"U" Bolt, coulter clamp	25	P-287	Land assy. — 12"	
2	P-172P	Carriage bolt bank	26	P-285	Brace - 12" only	
3	P-234	Bushing	27	D-128P	Lube fitting	
2 3 4 5 6 7	P-250	Hub coulter	28	1M1624P	Bolt, hex 1/2-13 x 11/2	
5	P-251	Standard assy.	29	1M1628P	Bolt, hex 1/2-13 x 13/4	
6	P-253	Beam assy.	30	1M2028P	Bolt, hex %; 11	
7	P-257	Yoke assy.	31	10M1012P	Bolt. carr. 5/16-18 x 3/4	
8	P-260	Crank assy.	32	10M1624P	Bolt, carr. 1/2-13 x 11/2	
8	P-262	Spacer	33	15M1216	Bolt, plow 3/8-16 x 1	
10	P-256P	Threaded tube	34	15M1416	Bolt, plow 1/16 x 14 x 1	
11	P-264	Trunnion	35	15M1632P	Bolt, plow 1/2-13 x 2	
12	P-265	Fork assy.	36	31M2000P	Nut, hex jam %-11	
13	P-269	Coulter standard	37	33M1000P	Nut, hex lock 5/16-18	
14	P-270	Drive type pin	38	33M1600P	Nut, hex lock 1/2-13	
15	P-272	Coulter blade	39	33M2000P	Nut, hex lock %-11	
16	P-273	Frog	40	35M1200	Nut, square 3/8-16	
17	P-274	Share — 8"	41	35M1400	Nut, square 7/16-14	
18	P-275	Share — 10"	42	35M1600P	Nut, square ½-13	
19	P-276	Share — 12"	43	45M1822P	Washer, plain %6 x 1%	
20	P-277	Moldboard — 8"	44	45M2121P	Washer, plain %	y
21	P-278	Moldboard — 10"	45	50M0420P	Pin, cotter	
22	P-279	Moldboard — 12"	46	30M2000P	Nut, hex %-11	
23	P-280	Land assy. — 8"	47	P-387	Coulter clamp	
24	P-281	Land assy. — 10"	48	45M1111	Washer, plain 5/16"	



DD-500 SERIES DISK HARROWS

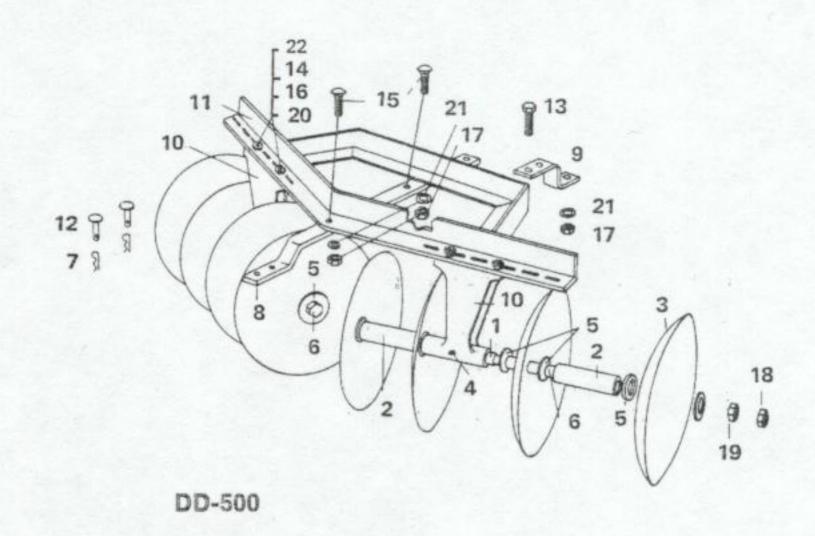
NO.	PART NO.	DESCRIPTION
1	D121	Bearing
2 3 4 5 6 7 8 9	D-122P	Spacer
3	D-126	Disk Blade
5	D-128P D-143P	Grease Fitting
6	D-144P	Washer, flat 34 Bolt, gang 34-10 x 16
7	D-146P	Cotter, hairpin
8	D-172	Hitch Bar
9	D-173	Adapter Coupler
10	D-181	Bearing Hanger
11	D-182	Frame Assembly
12	D-187P	Rivet, drilled
13	1M1628P	Bolt, hex ½-13 x 134
14 15	10M1220P 10M1628P	Bolt, carriage %-16 x 11/4
16	30M1200P	Bolt, carriage ½-13 x 1¾ Nut, hex %-16
17	30M1600P	Nut, hex ½-13
18	30M2400P	Nut, hex 3/4-10
19	31M2400P	Nut, hex jam 3/4-10
20	40M1200P	Washer, lock 3/8
21	40M1600P	Washer, lock 1/2
22	45M1313P	Washer, plain 3/8

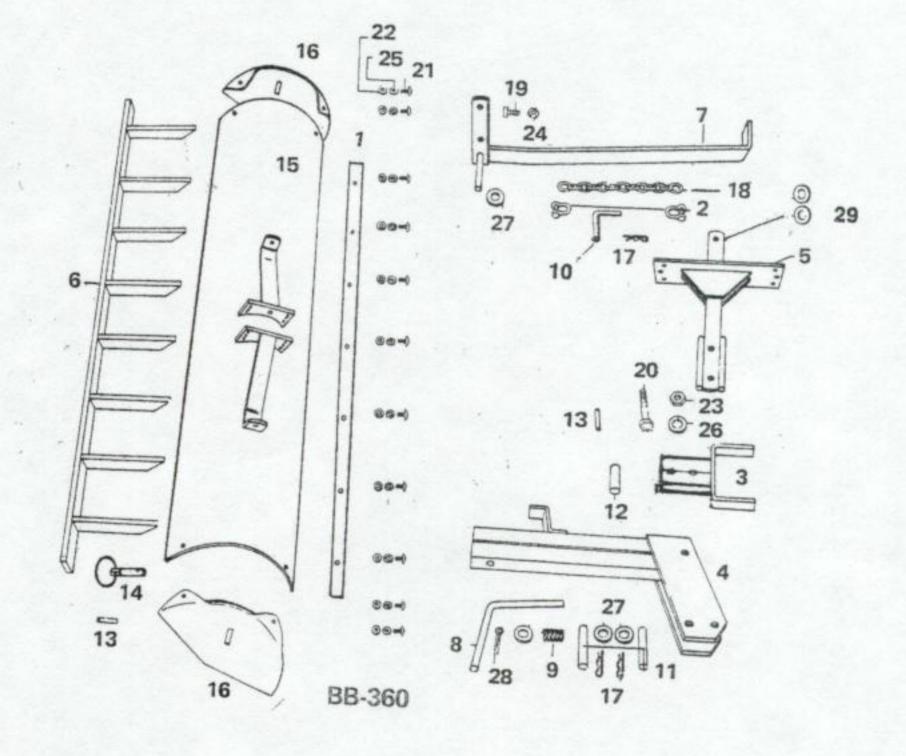
BB-360 REAR MOUNTED BLADE

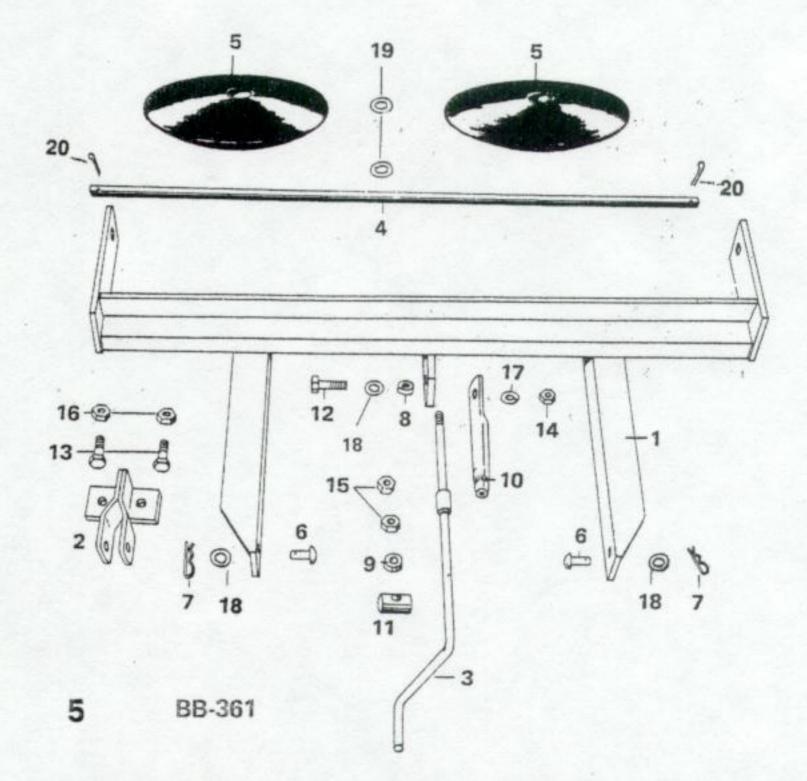
ITEM NO.	PART NO.	DESCRIPTION
1 2 3 4 5 6 7 8 9 10 11 12 13 14 15 16 17 18 19 20 21 22 23 24 25 26 27 28 29 29 29 29 29 29 29 29 29 29 29 29 29	B-547 B-801 B-806 B-809 B-815 B-826 B-833P B-834P B-835P B-836 B-837P B-1143 B-1144 B-1340 B-1344 D-146P F-117 1M1216P 1M2040P 10M1216P 30M1200P 30M1200P 30M1200P 40M1200P 40M1200P 40M1200P 40M1200P 50M0416P B-811P	Plate, wear Chain shackle Coupler Assembly Frame Assembly Blade Angling Assembly Scarifier Assembly Pressure Handle Assembly Pin, angle control Spring Pin, tilt angle Pin, drilled Spacer, coupler Pin, roll ¼ x 1½ Pin, lynch Blade Assembly 42" Cover, end Cotter, hairpin Chain Bolt, hex ¾ x 1 Bolt, hex ¾ x 1 Bolt, hex ¾ x 1 Nut, hex ¾ Nut, hex ¾ Nut, hex ¾ Nut, hex ⅓ Washer, lock ¾ Washer, lock ¾ Washer, lock ¾ Washer, flat ⅓ Pin, cotter ⅓ x 1 Washer, 1¼

BB-361 ROLLER LEVELLER

ITEM NO.	PART NO.	DESCRIPTION
1 2 3 4 5 6 7 8 9 10 11 12 13 14 15 16 17 18 19 20	B-838 B-844 B-846P B-848 B-849 B-852 D-146P P-234 P-262 P-256P P-264 1M1624P 1M2024P 30M1600P 31M2000P 33M2000P 40M1600P 45M1717P 45M2626P 50M0624P	Frame Assembly Crank Mounting Assy. Crank Assembly Axle Pulverizer Disk Rivet, drilled Cotter, hairpin Bushing ½ I.D. Spacer, 5% I.D. Tube, threaded Trunnion Bolt, hex ½ x 1½ Bolt, hex ½ x 1½ Bolt, hex ½ x 1¼ Nut, hex jam 5% Nut, hex jam 5% Nut, hex lock 5% Washer, lock ½ Washer, flat ½ Washer, flat ¾ Pin, cotter ¾6 dia.

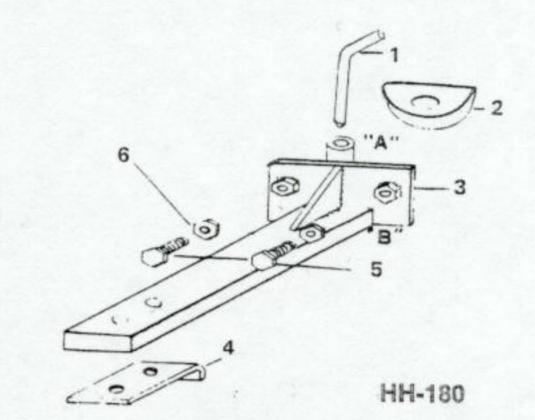






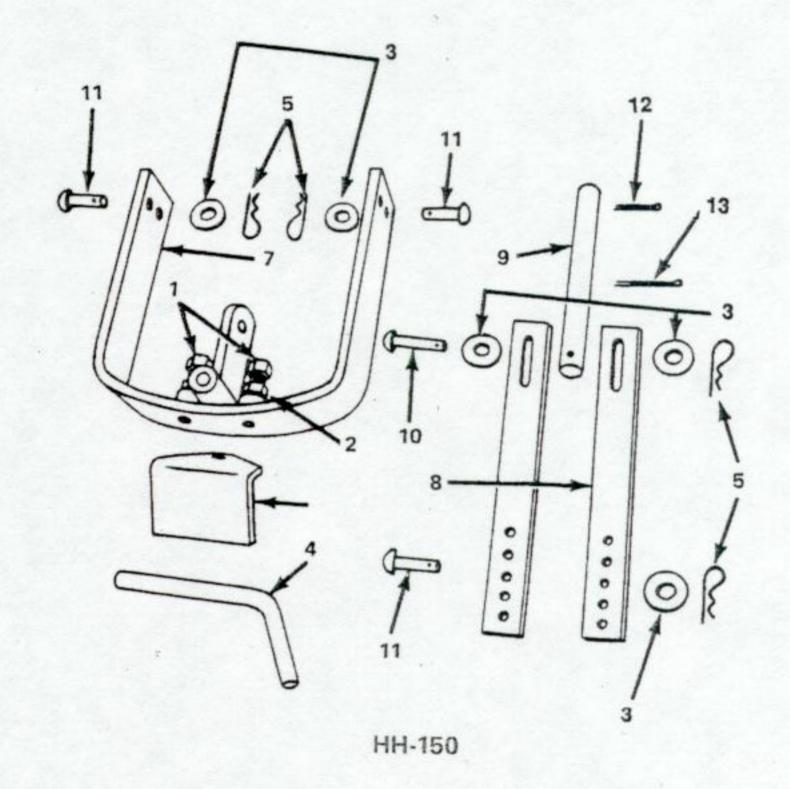
HH-180 TRACTOR HITCH

ITEM	DARTNO	
NO.	PART NO.	DESCRIPTION
1	H-130P	Hitch Pin
2	H-158	Stabilizer Plate
3	H-290	Sleeve Hitch Adapter
4	H-292	Spacer
5	1M2032P	Stabilizer Bolt 5/8 x 2"
6	31M2000P	Hex Jam Nut 5/8"



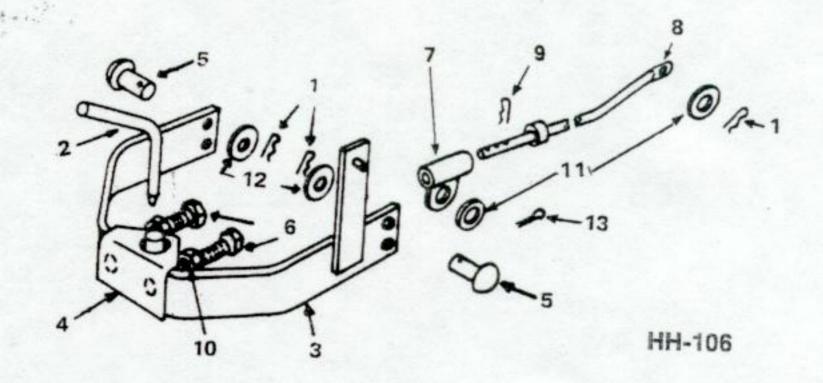
HH-150 TRACTOR HITCH

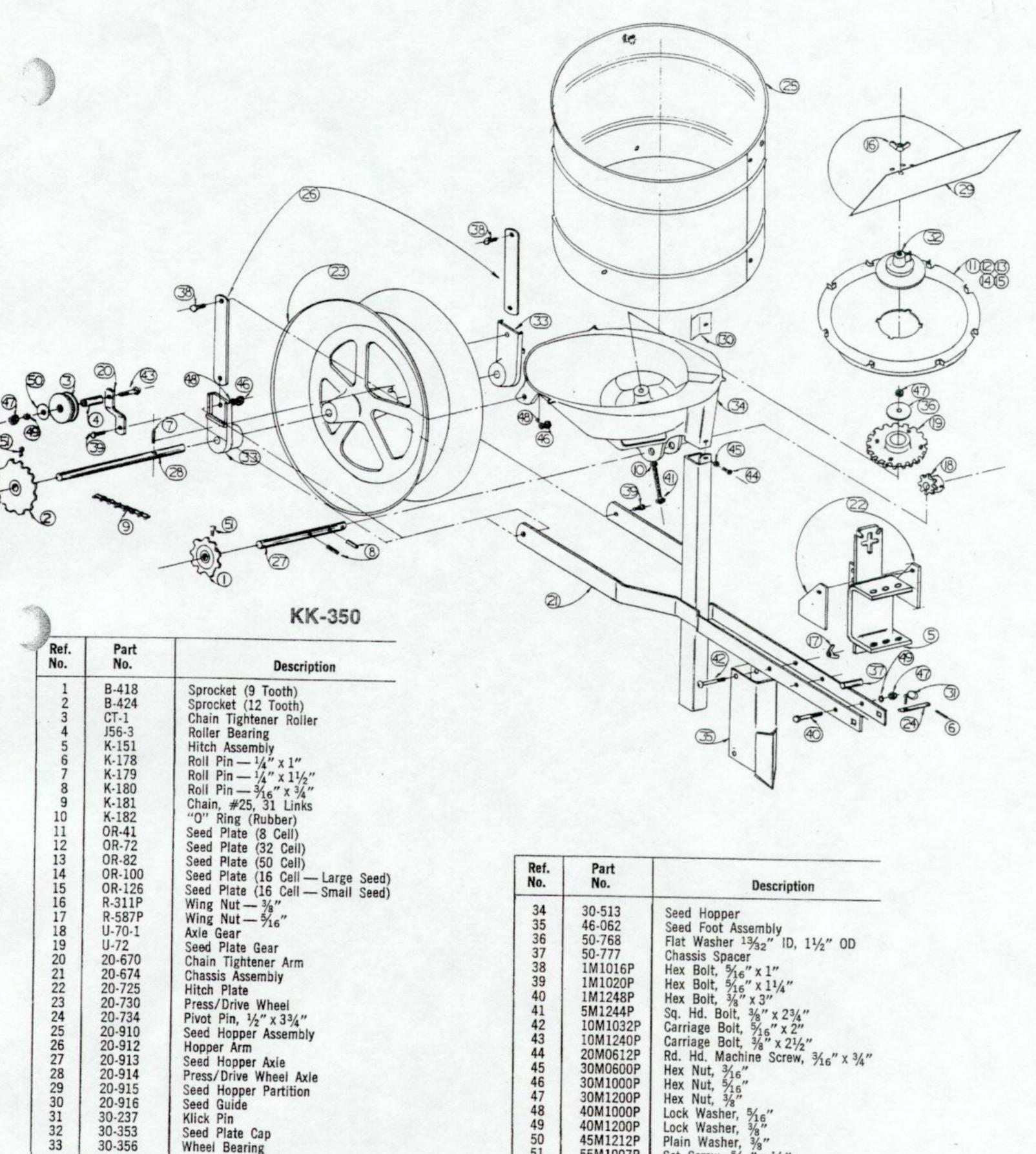
NO.	PART NO.	DESCRIPTION
1	1M2032P	Bolt, hex hd. % x 2
2	31M2000P	Nut, hex jam %
3	45M1717P	Washer, plain 1/2
4 5	H-130P	Pin, hitch % dia.
5	D-146P	Cotter, hairpin
6	H-158	Plate, stabilizer
7	H-190	Hitch yoke assy.
8	H-193	Strap, lift
9	H-194	Rod, lift
10	H-199P	Pin, drilled 1/2 d x 21/2
11	H-200P	Pin, drilled 1/2 d x 11/2
12	50M0424P	Pin, cotter 1/8 x 11/2
13	50M0632P	Pin, cotter 3/16 x 2
	4.0	



HH-106 TRACTOR HITCH

NO.	PART NO.	DESCRIPTION
1	D-146P	Cotter, hairpin
2	H-130P	Pin, hitch % dia.
3	H-153	Hitch assy.
4	H-158	Plate, stabilizer
5	D-187P	Rivet, drilled 1/8 x 2
6	H-293P	Bolt, hex hd. 5% x 2
7	H-294	Lift tube assy.
8	H-296	Lift rod assy.
9	B-1002P	Cotter, hairpin
10	31M2000P	Nut, hex jam %
11	45M2121P	Washer, plain 5/8
12	45M1313P	Washer, plain %
13	50M0420P	Pin, Cotter 1/8 x 11/4





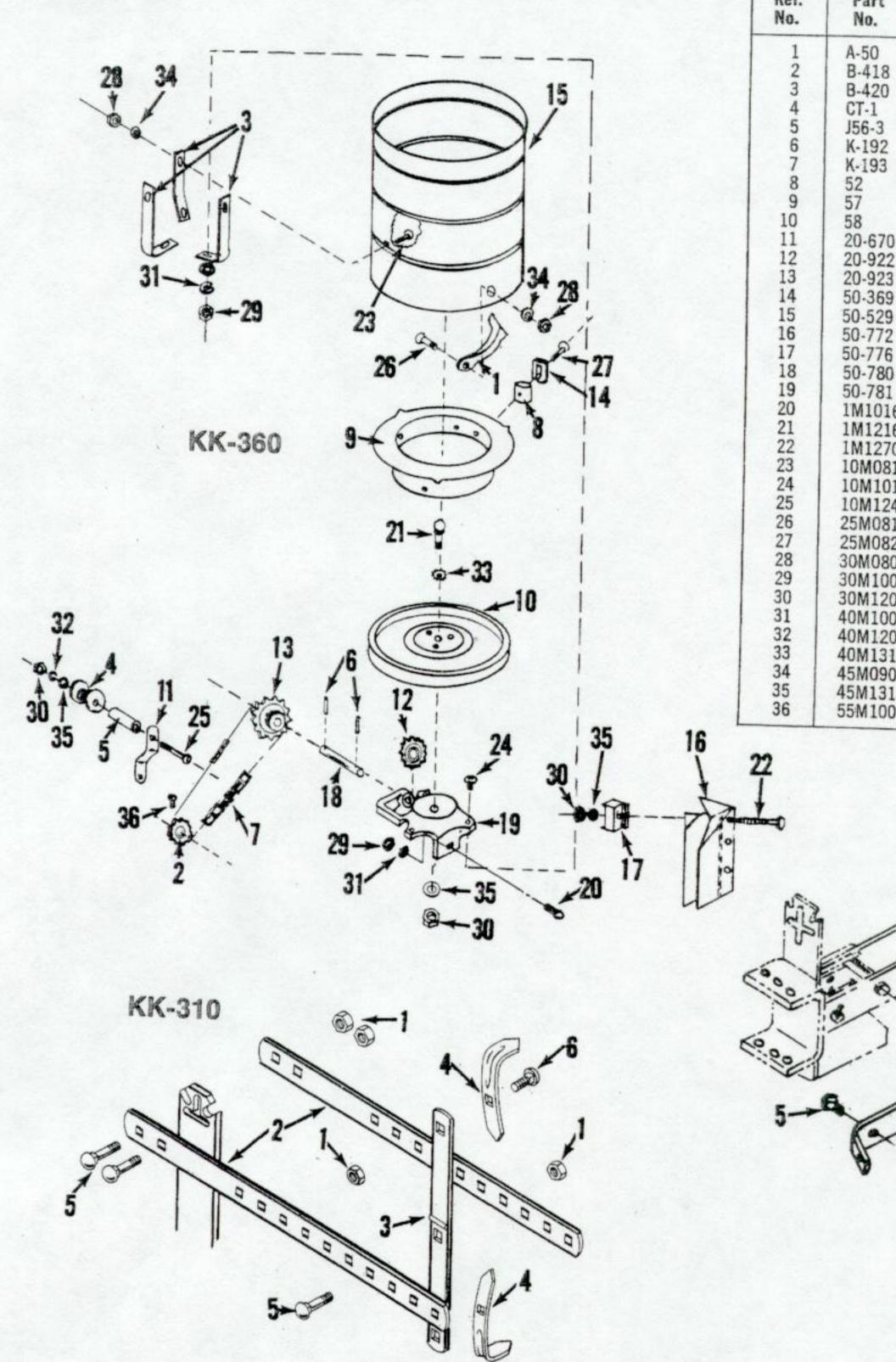
Ref. No.
34 35 36 37 38 39 40 41 42 43 44 45 46 47 48 49 50 51

Press/Drive Wheel
Pivot Pin, 1/2" x 33/4"
Seed Hopper Assembly
Hopper Arm
Seed Hopper Axie
Press/Drive Wheel Axie

Seed Hopper Partition
Seed Guide
Klick Pin
Seed Plate Cap
Wheel Bearing

28 29 30

31 32



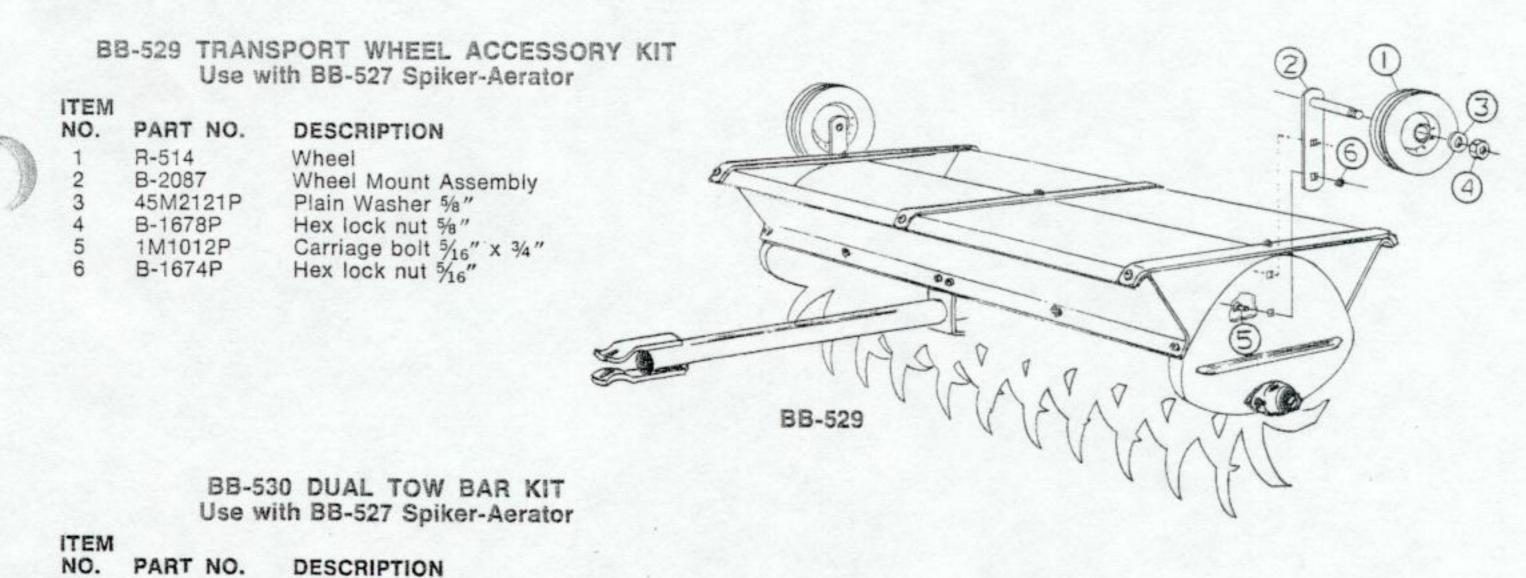
		KK-310	
Ref. No.	Part No.	Description	
1 2 3 4 5 6	B-1675P K-154 K-155 K-168 10M1220P 15M1220P	Hex lock nut, 3/8" Marker bar Marker extension Marker Shovel Carriage bolt, 3/8" x 11/4" Plow bolt, 3/8" x 11/4"	

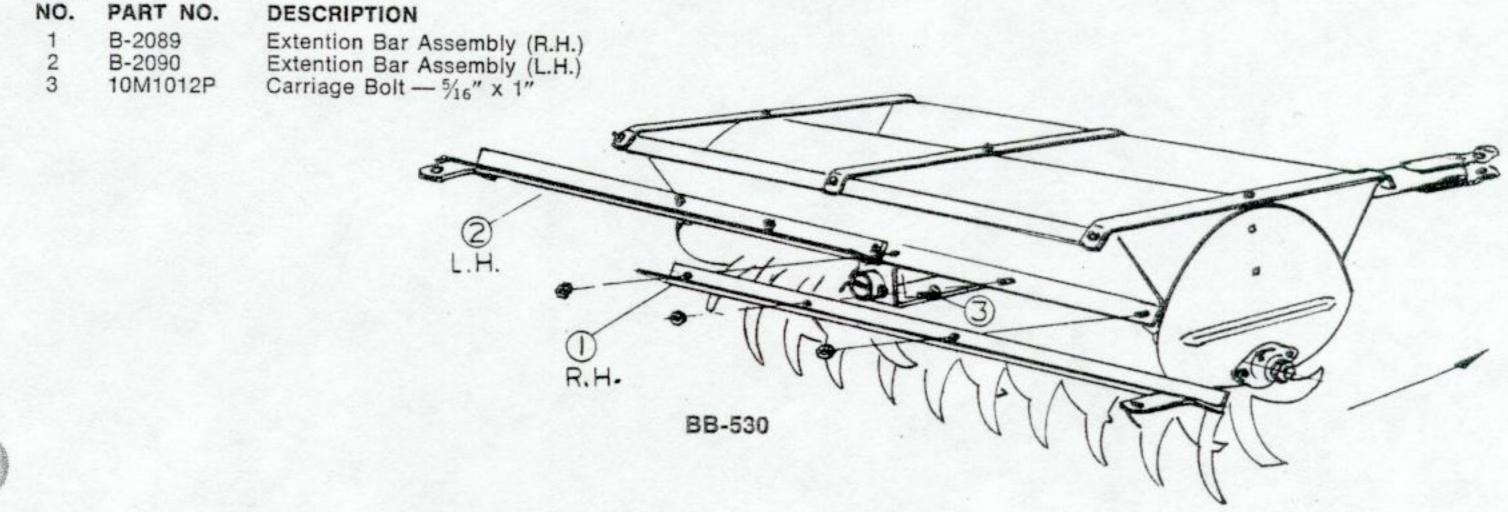
Ref. No.
1 2 3 4 5 6 7 8 9 10 11 12 13 14 15 16 17 18 19 20 21 22 23 24 25 27 28 29 30 31 31 31 31 31 31 31 31 31 31 31 31 31

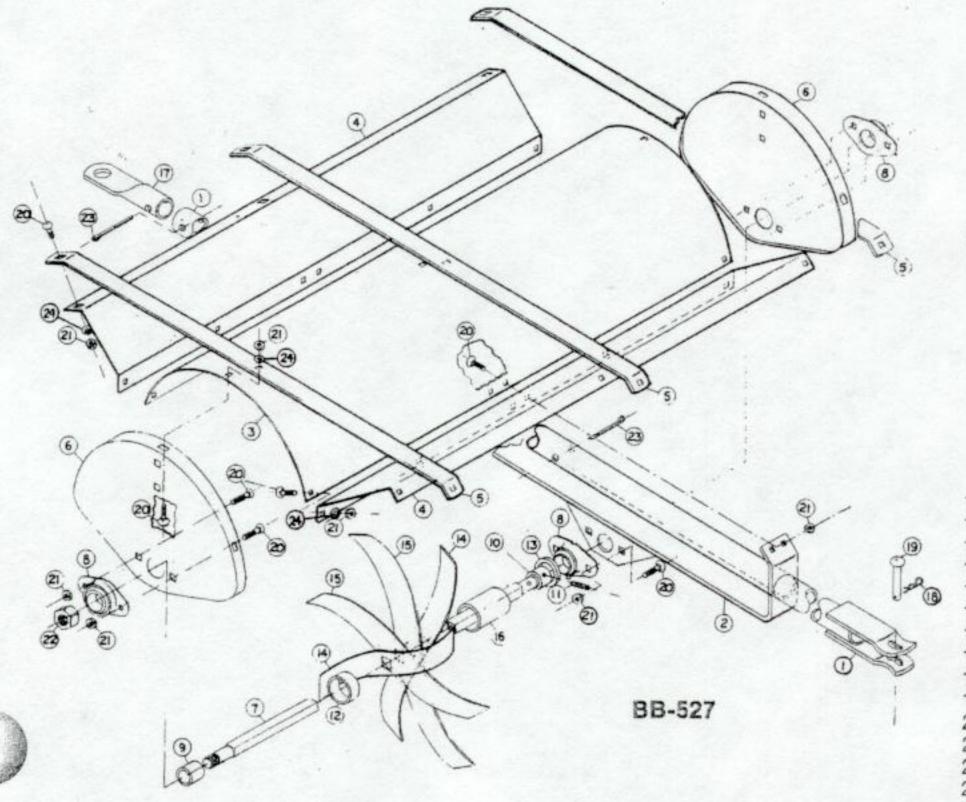
K	W	3.	4	4

Ref. Part No. No.		Description	
1 2 3 4 5 6 7 8 9	20-726 20-727 20-728 30-399 1M0814P 1M1020P 30M1000P 33M0800P 40M1000P	Spoon Coverer, RH Spoon Coverer, LH Spoon Coverer Mounting Bracket Spring Hex bolt, 1/4" x 7/8" Hex bolt, 5/16" x 11/4" Hex nut, 5/16" Hex lock nut, 1/4" Lock washer, 5/16"	

KK-311

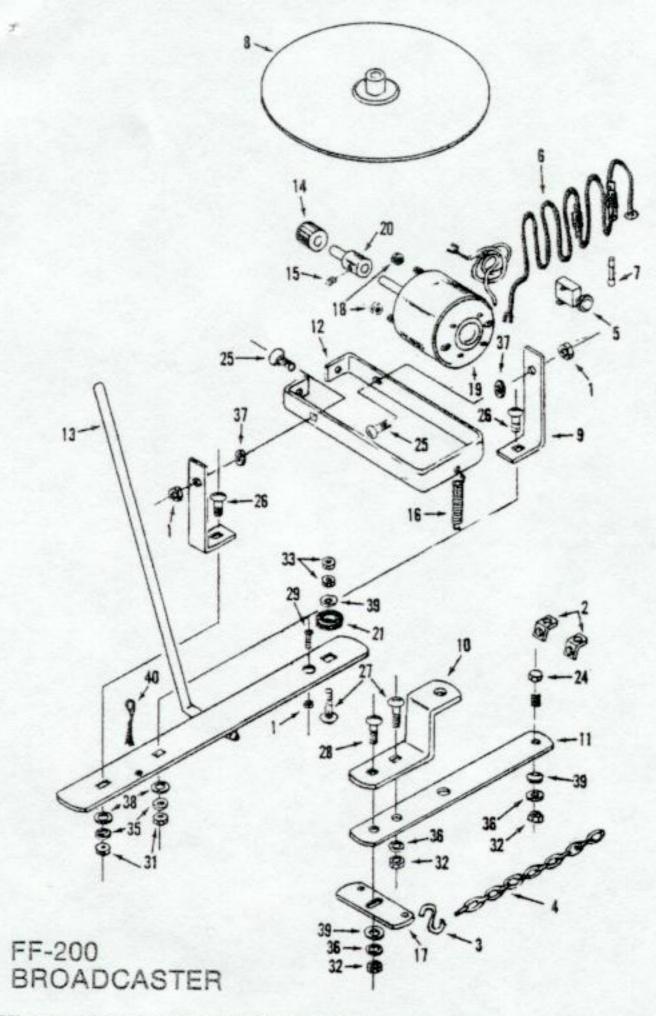






BB-527 SPIKER-AERATOR

		20	JEI SPINEN-MENATUR
	NO.	PART NO.	DESCRIPTION
	1 2	B-2067 B-2070	Drawbar Assembly Center Bearing & Drawbar
)	3 4 5 6 7 8 9 10 11 12 13 14 15 16 17 18 19 20 21 22 23	B-2073 B-2074 B-2075 B-2076 B-2077 B-2078 B-2079 B-2080 B-2179P B-2082P B-2084-1 B-2084-1 B-2084-2 B-2085P B-2094 D-146P H-199P 10M1012P B-1674P B-1678P	Support Assembly Cover-Time Support — Front & Rear Support Strap — Top End Cover Shaft — Tine Mount Flange Bearing — 1" Bearing Tube (End) Bearing Tube (Center) Groove Pin — Type A— ¼" x 1" Hub — Aerator Reel (End) Washer — Center Spacing Tine — Aerator Tine — Aerator Pipe — Tine Spacer Mount — Hitch Cotter — Hairpin — ½" X 1½" Pin — Drilled — ½" D. x 2¼" Carriage Bolt — ½16" x ¾" Hex Lock Nut — 5/16" Hex Lock Nut — 5/8"
	24	50M0848P 45M1111P	Cotter Pin — 1/4" x 3" Plain Washer — 5/16"

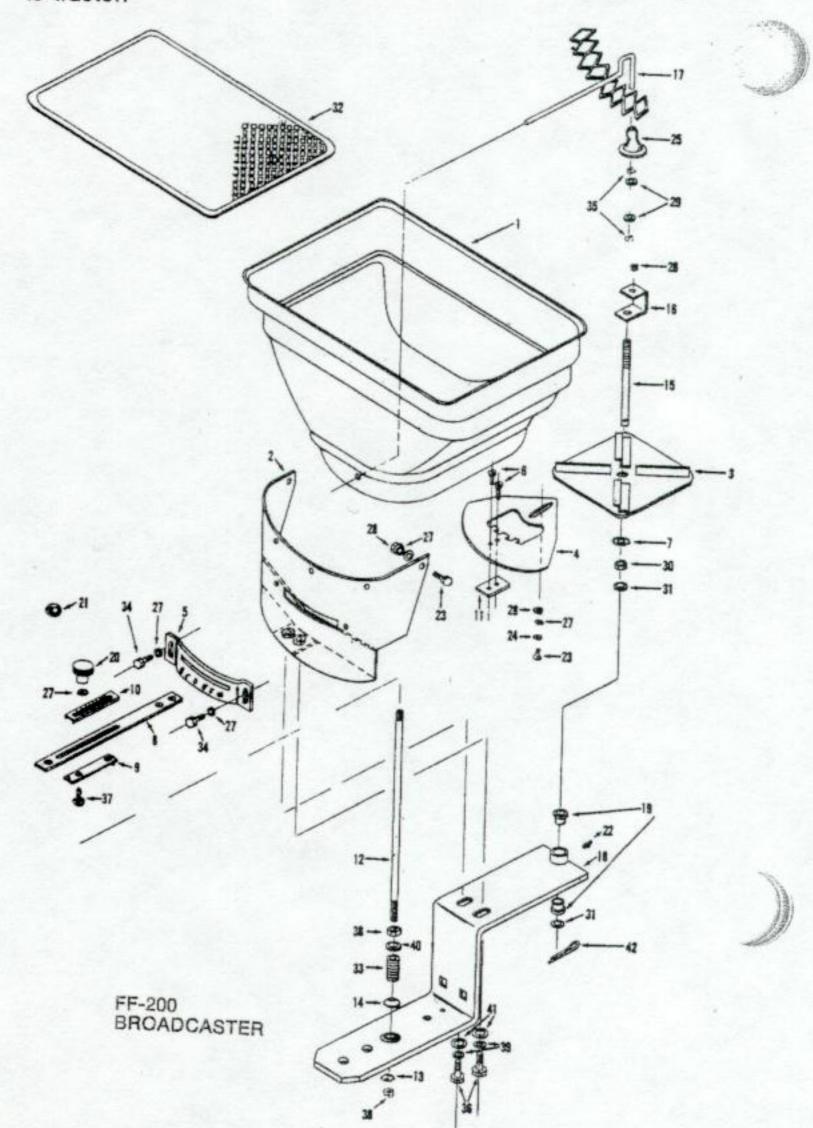


FF-200 ELECTRIC DRIVE BROADCASTER

REF.	DART NO.	
NO.	PART NO.	DESCRIPTION
	F-131 F-132	Hopper
3 4	F-136	Hopper Support Assembly
4	F-140	Fan Assembly
5	F-143	Flow Control Gate
5	F-152	Gate Control Bracket Flat Head Screw (#10 x 1/2)
7	F-167P	External, Lock Washer (1/2)
7 8	F-184	Gate Control Strap
9	F-185	Stop Plate
10	F-186	Calibrated Plate
11	F-187	Retainer Plate
12	F-188	Gate Control Rod
13	F-190P	Pivot Ball
14	F-191P	Cupped Washer
15 16	F-192	Drive Shaft
17	F-193 F-194	Agitator Clip
18	F-197	Agitator Assembly
19	F-201	Mount Bracket Assembly Bronze Bearing (1/2)
20	F-202	Torque Knob
21	F-203	Round Knob
22	F-204P	Lube Fitting
23	F-205	Hex Head Screw - 1/4 x 3/4
24	F-221P	Spring Washer
25	F-246	Grommet (Agitator)
26	F-247	Nylon Bearing
27	F-248	Washer — 1/4
28	F-249	Hex Lock Nut — 1/4
29	F-250	Washer — 3/16
30 31	F-252	Hex Jam Nut — 1/2
32	F-253 F-255	Plain Washer — 1/2
33	F-256P	Screen (Cover)
34	F-257P	Compression Spring
35	F-286	Self Tapping Screw — 1/4 x 3/8 Grip Ring (3/16)
36	1M1624P	Hex Bolt — 1/2 x 11/2
37	10M0808P	Carriage Bolt — 1/4 x 1/2
38	30M1200P	Hex Nut — 3/8
39	40M1600P	Washer, Lock 1/2 Med
40	45M1313P	Plain Washer — 3/8
41	45M1717P	Plain Washer — 1/2
42	50M0512P	Cotter Pin - 5/32 x 3/4 10

Dee		
REF. NO. 1 2 3 4 5 6 7 8 9 10 11 2 13 14 15 16 17 18 9 20 22 22 23 24 25 26 27 28 29 31 32 33 36 37 38 39 40	PART NO. B-1673P F-115 F-116P F-117P F-151 F-153 F-154 F-189 F-215 F-216 F-217 F-228P F-229 F-232 F-234 F-235 F-239 F-263P F-274 F-275 T-119 1M1020P 1M1220P 1M1624P 10M1624P 10M1628P 10M1628P 10M1628P 10M1628P 10M1628P 10M1628P 10M1628P 10M1628P 10M1600P 30M1000P 30M1000P 30M1000P 30M1000P 30M1200P 30M1600P 40M1200P 40M1200P 40M1200P 40M1200P 40M1200P 40M1200P 40M1200P	Nut, hex lock ¼ Clip, chain connector Hook, "S" Chain Switch — 12V., push-pull Harness, wiring — long Fuse — 10 amp. Assembly, traction plate Bracket, motor mount Adapter, coupler Draw bar extension Bracket, motor housing Assembly, handle Bushing, drive Screw, set #10-24 x ¼ Spring, motor tension Strap, chain connector Nut, hex #8-32 Motor Holder, drive bushing Washer, rubber Bolt, hex ½ x 1½ Bolt, carriage ¼ x ¾ Bolt, carriage ¼ x ¾ Bolt, carriage ½ x 1 ½ Bolt, carriage ½ x 1 ½ Bolt, carriage ½ x 1 ½ Bolt, carriage ½ x 2 Screw, rd. hd. ¼ x 5% Nut, hex ½

*Use (as required) to mount F-115 Connéctor Clips (item 2) to tractor.

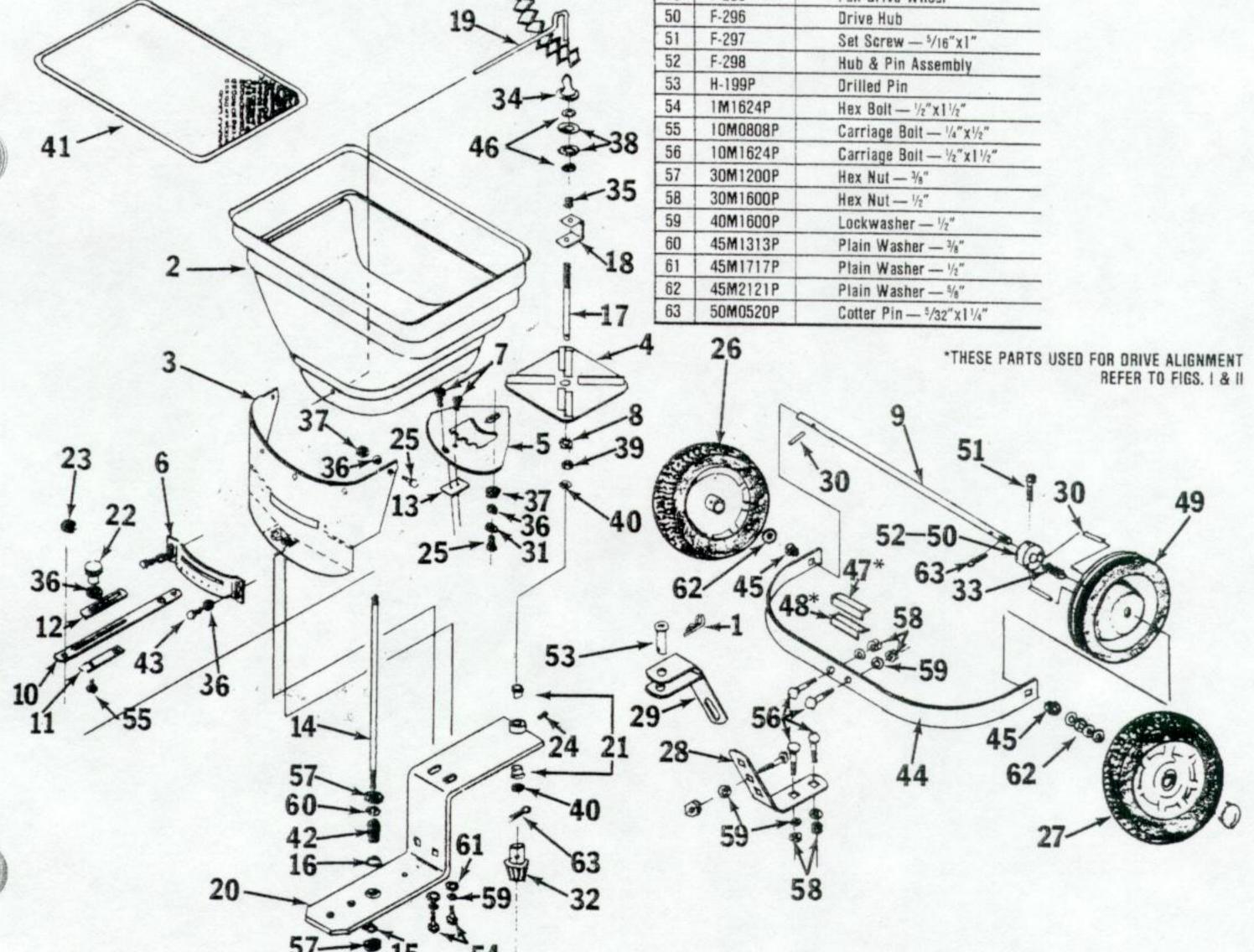


FF-320 BROADCASTER

Ref. No.	Part No.	Description		
1	D-146P	Hairpin Cotter		
2	F-131	Hopper		
3	F-132	Hopper Support Assembly		
4	F-136	Fan Assembly		
5	F-140	Flow Control Gate		
6	F-143	Gate Control Bracket		
7	F-152	Flat Head Screw - #10x1/2"		
8	F-167P	External Lockwasher 1/2"		
9	F-177P	Axle		
10	F-184	Gate Control Strap		
11	F-185	Stop Plate		
12	F-186	Calibrated Plate		
13	F-187	Retainer Plate		
14	F-188	Gate Control Rod		
15	F-190P	Pivot Ball		
16	F-191P	Cupped Washer		
17	F-192	Drive Shaft		
18	F-193	Agitator Clip		
19	F-194	Agitator Assembly		
20 .	F-197	Mount Bracket Assembly		
21	F-201	Bronze Bearing — 1/2"		
22	F-202	Torque Knob		
23	F-203	Round Knob		

7550E	Annual Company of the	
24	F-204P	Lube Fitting
25	F-205	Hex Head Screw — 1/4" x3/4"
26	F206	Driver Wheel
27	F-207	Free Wheel
28	F-210	Mounting Clevis
29	F-211	Mounting Clevis Assembly
30	F-220P	Roll Pin — 1/4"D.x13/4"
31	F-221P	Spring Washer
32	F-242	Driven Casting
33	F-243	Drive Tension Spring
34	F-246	Grommet — Agitator
35	F-247	Nylon Bearing
36	F-248	Washer — 1/4"
37	F-249	Hex Lock Nut — 1/4"
38	F-250	Washer — 3/16"
39	F-252	Hex Jam Nut — 1/2"
40	F-253	Plain Washer — 1/2"
41	F-255	Screen (Cover)
42	F-256P	Handle Spring
43	F-257P	Self Tapping Screw — 1/4" x3/6"
44	F-282	Axle Mount Bracket
45	F-283	Axle Bearing
46	F-286	Grip Ring — 3/16"
47*	F-292P	Heavy Shim
48*	F-293P	Light Shim
49	F-295	Fan Drive Wheel
50	F-296	Drive Hub
51	F-297	Set Screw 5/16"x1"
52	F-298	Hub & Pin Assembly
53	H-199P	Orilled Pin
54	1M1624P	Hex Bolt — 1/2"x11/2"
55	10M0808P	Carriage Bolt — 1/4"x1/2"
56	10M1624P	Carriage Boit — 1/2"x11/2"
57	30M1200P	Hex Nut — ¾"
58	30M1600P	Hex Nut — 1/2"
59	40M1600P	Lockwasher — 1/2"
60	45M1313P	Plain Washer — 3/8"
61	45M1717P	Plain Washer 1/2"
62	45M2121P	Plain Washer — 5/8"
63	50M0520P	Cotter Pin — 5/32"x11/4"

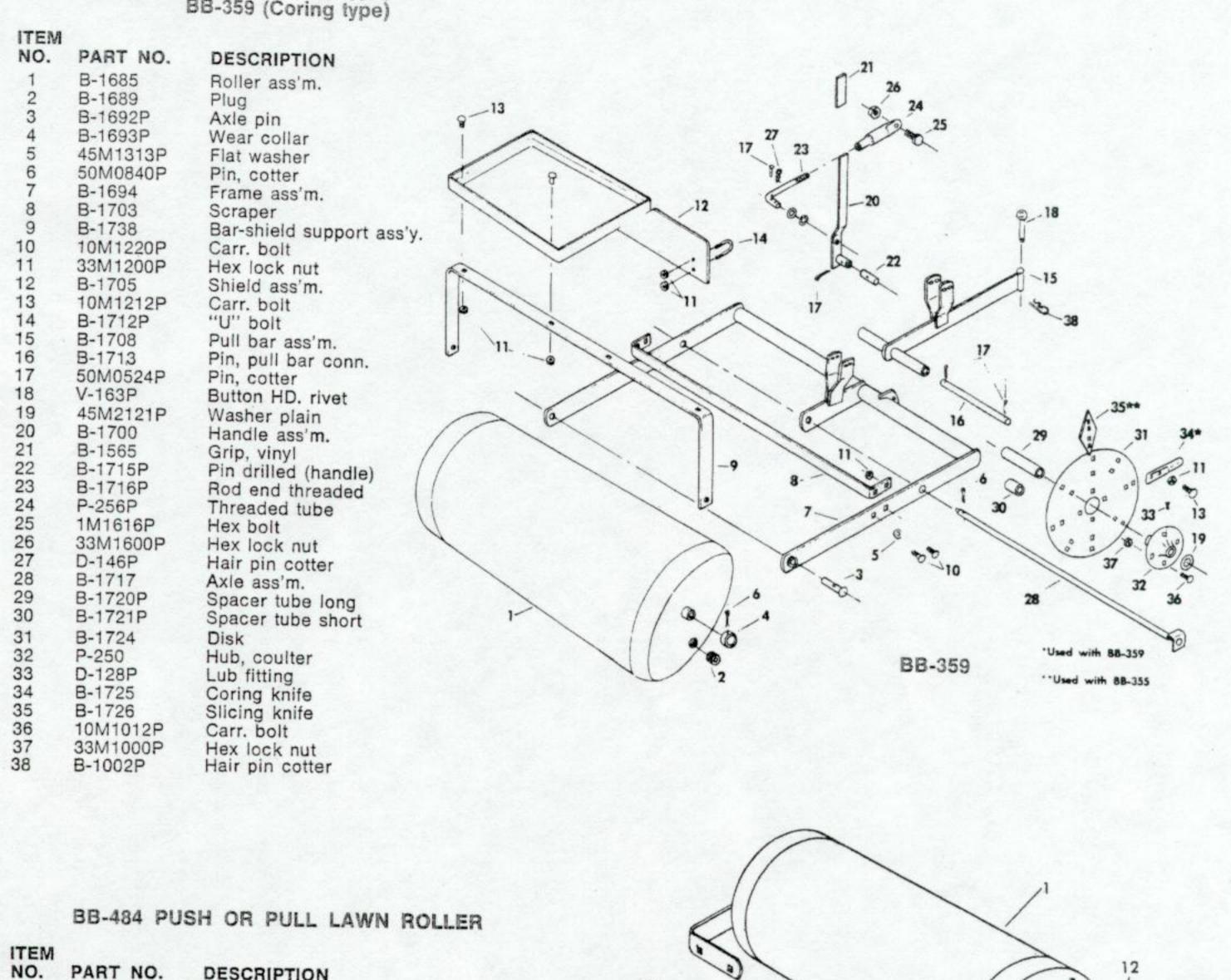
Description



Ref. No.

Part No.

ROL-AERATOR BB-355 (Slicing type) BB-359 (Coring type)



	BB-484 PL	JSH OR PULL LAWN	ROLLER			/
ITEM				621		> 10
NO.	PART NO.	DESCRIPTION		, 0)		12
1	B-1685	Roller ass'y.	A		/	/ 15
2	B-1692P	Axle pin	/1	11:00		/ // /
3	B-1751	Mount strap ass'y.	9	0 4/1/	\ \ \ \ \ \ \ \ \ \ \ \ \ \ \ \ \ \ \ \	~ 18 6
4	10M1200P	Carr. bolt 3/8 x 1		10		0 /1 14
5	33M1200P	Hex lock nut	/ 1-11		11/	/ - /4
6	B-1753	Frame ass'y.	10	1	W /	100
7	B-1756	Pipe-drawbar			/// /	5 0 2 2
8	B-1757	Clevis ass'y.	0	//	1111	0
9	B-1759	Handle	R	// 6		
10	B-1078	Handle grip	·U	/ 7		. 3
11	D-146P	Hair pin cotter	_ 0		1/	
12	50M0840P	Pin cotter			4	1
13	B-1771P	Drilled rivet 1/2 x 21/2	8	_13		* 16
14	B-1693P	Wear collar				
15	B-1689	Pipe plug	8		BB-484	
16	45M1313P	Plain washer			DD-404	

* These parts furnished to adjust frame assembly away from roller. Use as required.